
## Town of Ayer Initial Presentation of the FY 2022 Budget

Robert A. Pontbriand, Town Manager Lisa A. Gabree, Finance Director/Town Accountant

January 27, 2021 Online Public Presentation to the Ayer Select Board and Ayer Finance Committee



**Presentation Overview** 

The Budget Process

Town of Ayer Budget Successes

FY 2022 Omnibus Budget Overview

FY 2022 Omnibus Budget Drivers

FY 2022 Wage and Expense Analysis

**Revenue Overview** 

**Next Steps** 

**Questions and Comments** 



### The Budget Process


#### BUDGET PROCESS AND BUDGET CALENDAR

The municipal budget cycle starts on July 1 and ends on June 30. This is referred to as a fiscal year.

For example, Fiscal Year '22 begins on July 1, 2021 and runs to June 30, 2022.

The Town of Ayer begins budget preparation in October/November for the following July 1.

October	November	December	<b>J</b> anuary	February	March	April	May
Town Manage sends out Capi Planning Directive  Begin union negotiations	Capital Budget	SB conducts Tax Classification Hearing Capital Planning Committee begins to meet to review Capital Planning Budget Requests Operating Budget requests are due to Town Manager and Town Accountant for initial review	Operating Budget DRAFT is sent to SB and Finance Committee  Town Manager and Town Accountant meet with Department Heads to fine tune budget requests  Capital Planning Committee finalizes budget recommendations  INITIAL PUBLIC PRESENTATION OF THE FY 2022 BUDGET – JAN. 27  Town Accountant begins work on revenue projections, water/sewer/transfer station/ambulance rate models  Annual Town Meeting Warrant is opened	Rate Review Committee begins to meet to develop rates for upcoming year  Major budget drivers such as health insurance, schools assessments begin to take shape	Union negotiations end  SB holds Public Hearing on Water/Sewer /Transfer Station Rates  Public Information Forum on Budget - MAR. 8	Annual Town Meeting Warrant is closed  SB approves and Finalizes Budget and Annual Town Meeting Warrant  SB approves UDAG Economic Development Budget  Community Preservation Commission Estimated Revenues take shape  Annual Town Meeting held on April 26, 2021  Budget is approved by	Town Election is held on the 2 <sup>nd</sup> Tuesday
						Town Meeting	



### Town of Ayer Budget Successes

The Town of Ayer begins the FY 2022 Budget Process from a Position of Fiscal Stability and Financial Strength

<u>Fund</u>	<u>Balance</u>			
2020 Estimated Free Cash	\$1,000,000			
2020 Stabilization Fund	\$2,584,294			
2020 Capital Stabilization Fund	\$1,912,446			
2019 Standard and Poor (S & P) Bond Rating	AA+/Stable			
S & P Rating Includes Findings of:				

Very strong economy. Strong management with good financial policies and practices. Strong budgetary performance.

# Town of Ayer Budget Successes



OPEB Trust Fund has grown to \$2,883,067 from FY 2015 to FY 2020 Unused Tax Levy Capacity has grown from \$2.1M in FY 2012 to \$2,642,362 in FY 2021

Solar New Metering
Agreement initiated in FY
2013 has saved over \$1.5
million or 42% in energy
costs due to the solar net
metering credits.

Health Benefits Buyout Program initiated in FY 2010 has delivered \$1.3 million in health benefits expense budget savings through FY 2020


Massachusetts Clean Water Trust Interest Free Loan for Spectacle Pond PFAS Plant Construction

\$587,000 in grants for Public Works Projects

Over \$4.2M in Economic & Community Development Grants since last year

UDAG Fund Balance of over \$2.8 million

### Town of Ayer Budget Successes

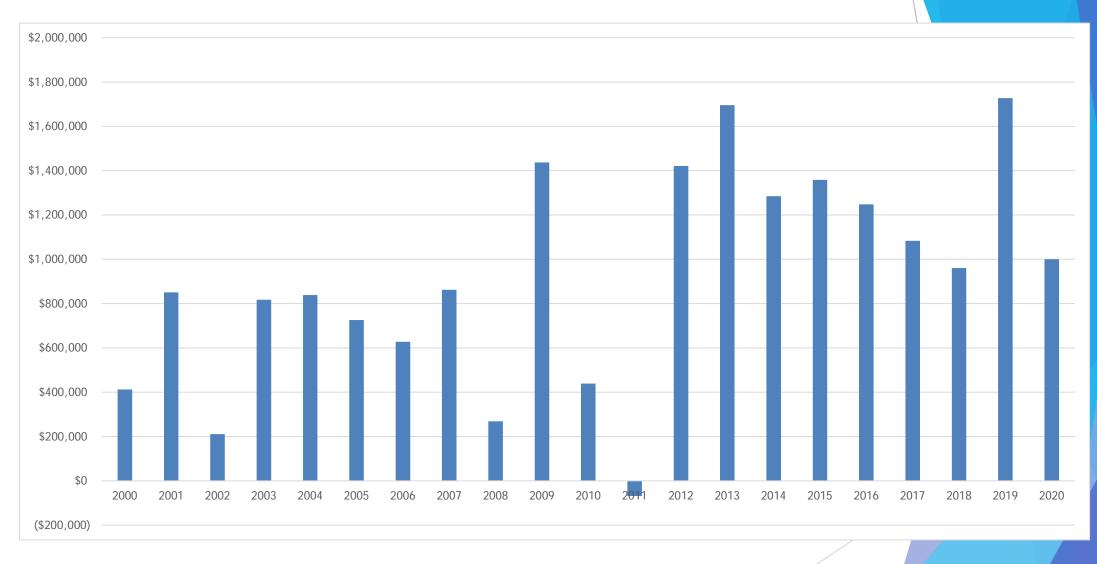


Community Preservation Fund Balance of \$1,976,009

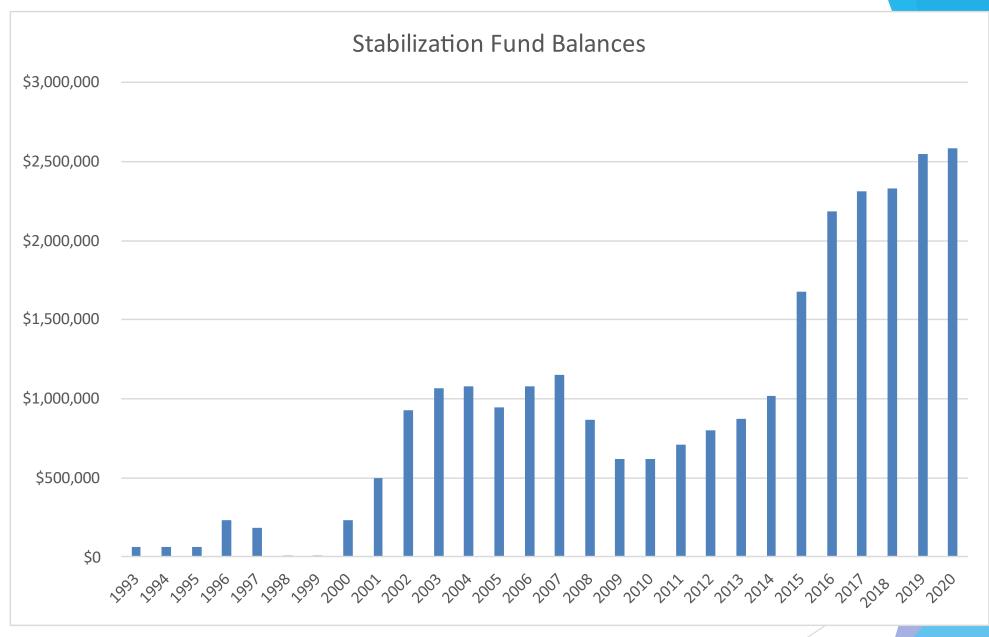
Conservation Land Trust of \$548,576

Forward Funding
Initiative for Middlesex
County Retirement
System nets estimated
\$1.1M in savings in
future payments

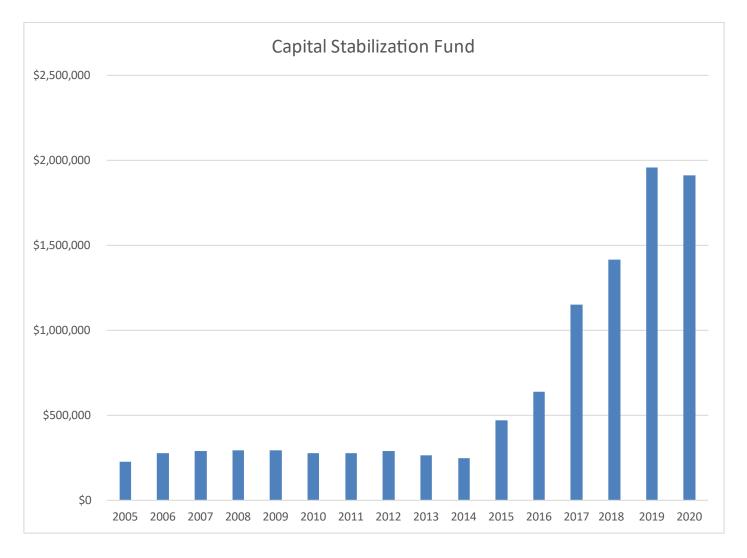
Collection of \$75,000 in Tax Title in FY' 20



Free Cash History

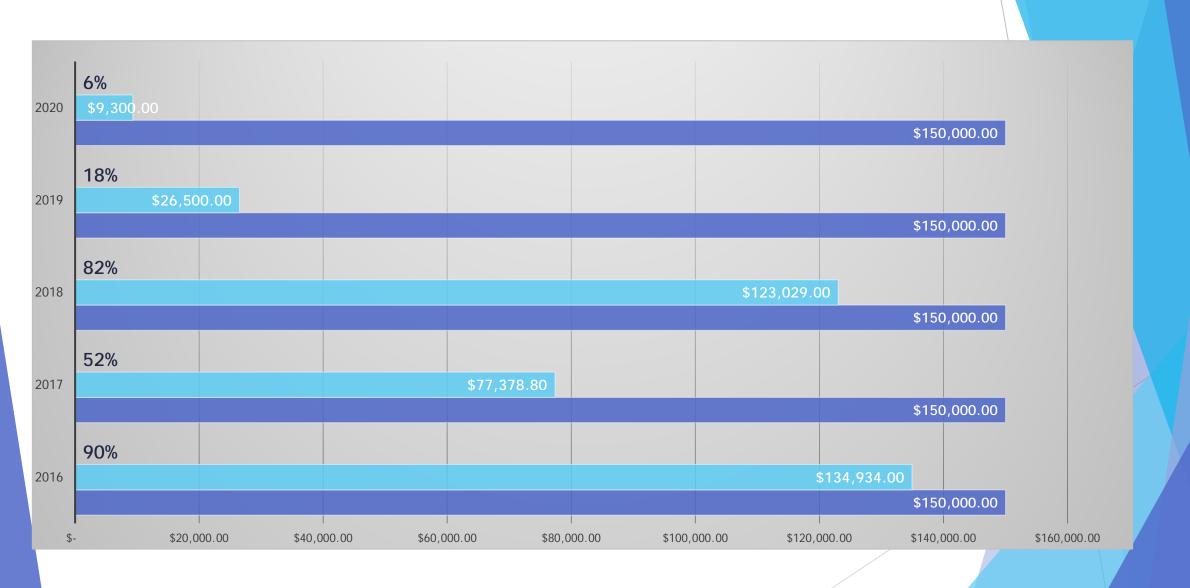


### Stabilization Fund Balance



# Capital Stabilization Fund Balance

### Reserve Fund Use History 2016-2020



### **COVID-19 Impacts**

	Total Eligible Amount CARES Funding	\$719,801
Town Expenses*	\$180,964	
Transfers ASRSD** (73%) NVRTHS (20%) NABOH (6%)	\$160,318	
	\$341,282	
	Remaining Eligible	\$378,519

<sup>\*</sup>Town Expenses - Overtime, Employee Testing, PPE, Cleaning and Sanitizing, Accelerated Telework

<sup>\*\*</sup> Social Distancing Supplies and Remote Learning Costs

\$16,352,895 FY 2022 Omnibus Budget (As of January 27, 2021)

Level Services from FY 2021 (Unless otherwise indicated)

4.65% Increase from FY 2021

## FY 2022 ° Omnibus ° Overview

Contains no new personnel positions

At this early time in the budget process the following key budget drivers are unknown:

- School Assessments (Assessments are due in February 2021)
- Health Insurance (Official rate is not available until February 2021)
- Police/Dispatch Union Contracts (Negotiations currently underway)
- Non-Union Personnel Service Contracts (Negotiations currently underway)
- Cost of Living Adjustment (COLA) for FY 2022

The FY 2022 Omnibus Budget remains a "work in progress" with budgetary adjustments underway by the Town Manager and Finance Manager in consultation with the Department Heads.

### As of January 27, 2021, what are the FY 2022 Omnibus Budget Drivers?

- Retirement Assessment: \$146,735 (Estimated Increase)
- Health Insurance: \$210,404 (Estimated Increase)
- Contractual Personnel Increases (Both Non-Union and Union): \$264,751

Of these Personnel Increases the majority are from the three public safety departments:

COA: (\$79,012) (Est. Decrease) Fire: \$34,927 (Est. Increase)

Police: \$78,225 (Est. Increase)

Regional Dispatch: \$197,042 (Note: Subject to 911 Grant

Reimbursement and Shirley Assessment)

General Insurance Increase: \$28,522

### FY 2022 Omnibus Budget Drivers

### FY 2022 Omnibus Budget Drivers

Contractual Personnel Increases (Both Non-Union and Union): \$264,751

Health Insurance Increases (12% Increase Estimate): \$210,404

Retirement Assessment: \$146,735

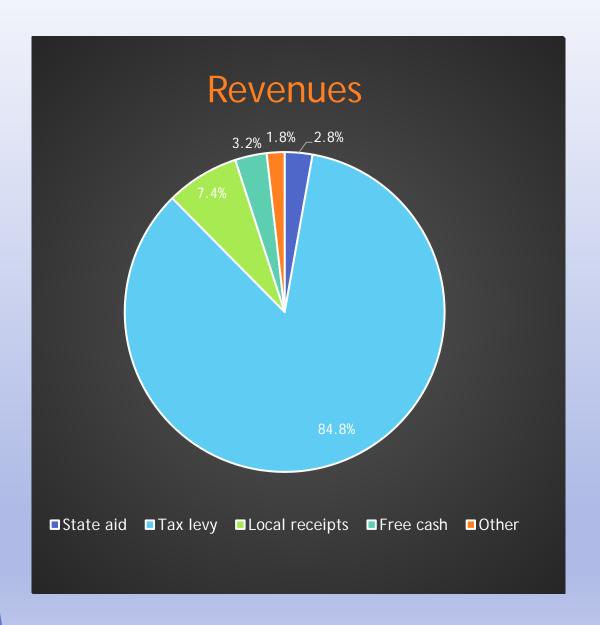
General Insurance (Estimated Increase): \$28,522

Total Increases (Estimated): \$717,552

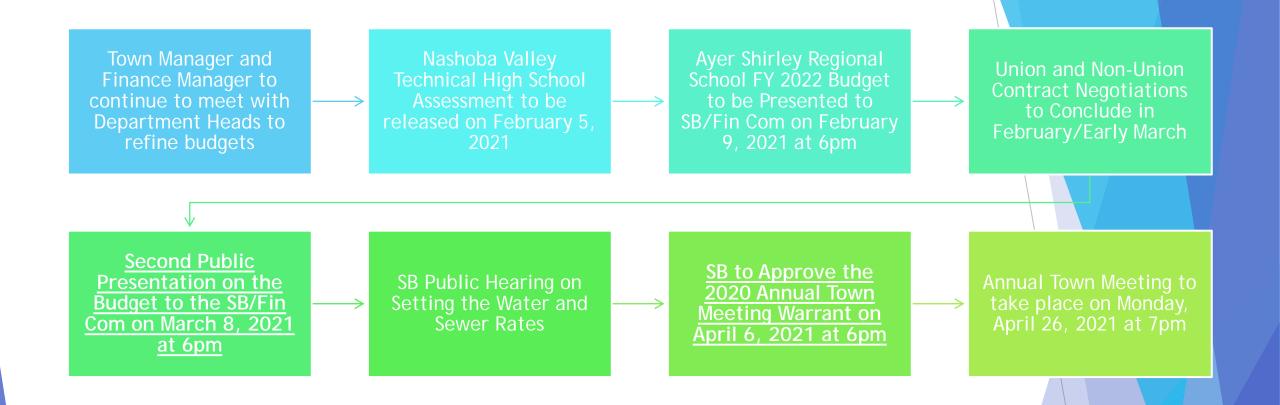
## **Omnibus Expenses** 49.56% ■Wages ■Benefits ■Debt ■Other Expenses

FY 2022
Wage and
Expense
Analysis





### Revenue Overview



### Next Steps in the FY 2022 Budget Process

### **Questions and Further Information**



► For more information about the FY 2022 Budget Please Visit the Town Manager's "2022 Budget Page" on the Town's Website at:

#### www.ayer.ma.us/budget

For more information, questions, comments, or public input on the FY 2022 Budget Please do not hesitate to contact the Town Manager at (978) 772-8220 or at <a href="mailto:tm@ayer.ma.us">tm@ayer.ma.us</a>